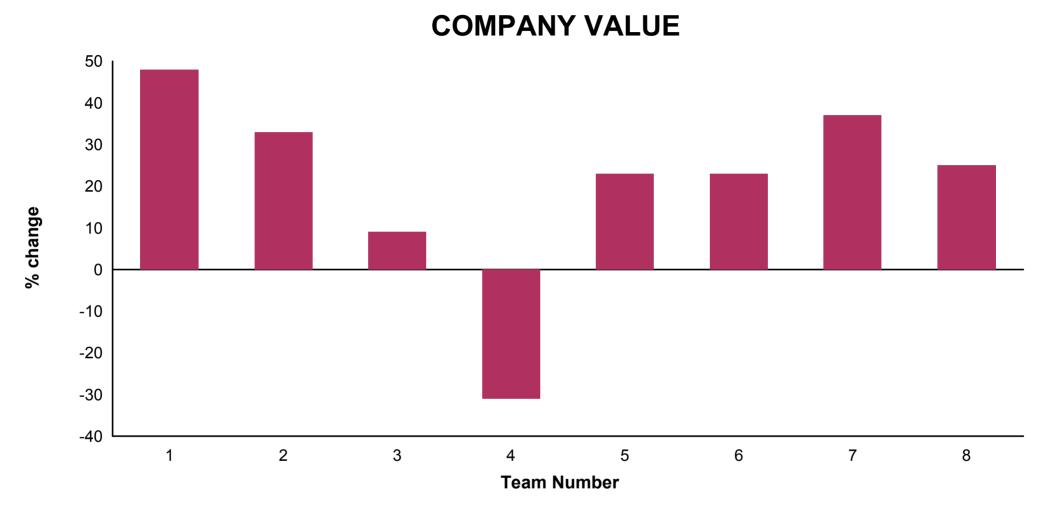


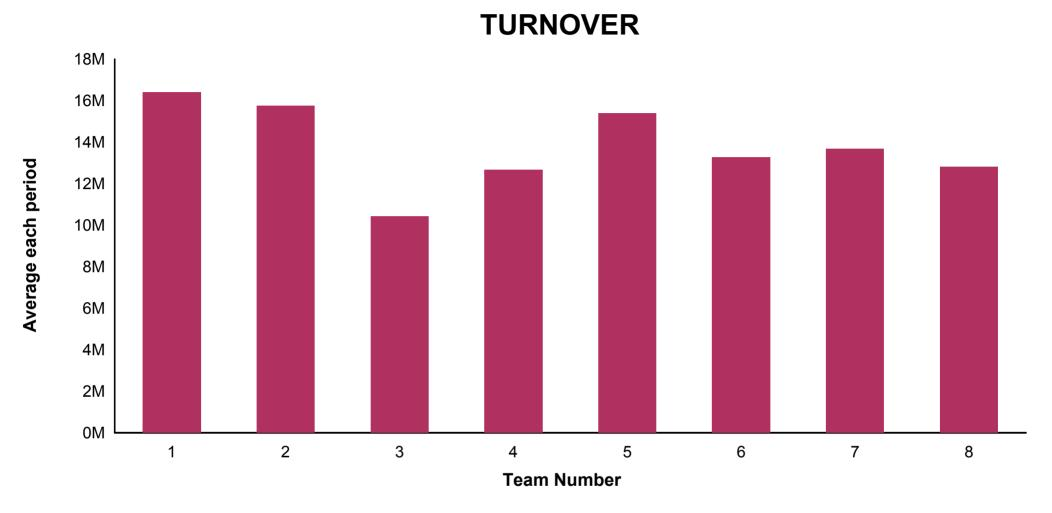
### COMPARATIVE ASSESSMENT OF TEAMS REPORT FOR AECOM

	FIN			NCE		OVERHEADS					PROCUREMENT				JOB PROGRESSION			THE FUTURE	
		No. of periods	% chg in	% chg in	%	Marketing Department				No. Jobs	No.	No.	% Bid	Profitability (% of Job Costs)					
No.	Name	in charge	Comp Value	Share Price	Market Share	% Market Share (By Sector) IND B&C TRA ENE W&S			Bid For	Jobs Won	Jobs Lost	Sucess Rate	Job Profit	O/Head Costs	Oper Profit	F/wd W/load	F/wd Margin		
1	Basix Minds	8	48	25	30	20	50	4	0	26	20	19	1	95	4.3	1.3	2.5	40.1m	2.4%
2	Mamas Pajamas	8	33	59	24	5	40	36	3	16	22	21	1	95	3.6	1.2	2.0	31.9m	3.0%
3	AECOMRADES	8	9	-4	22	0	42	17	1	40	24	11	13	46	3.8	2.3	1.2	12.5m	3.2%
4	AY!com	8	-31	-55	23	1	63	34	2	1	28	15	13	54	1.2	1.7	-0.7	9.1m	3.1%
5	Ace	8	23	87	24	8	45	17	19	11	25	22	3	88	4.3	1.5	2.4	40.0m	2.4%
6	AECOMpetitors	8	23	61	22	0	51	34	3	12	14	14	0	100	4.4	1.6	2.3	21.3m	2.6%
7	Strong and Stable	8	37	27	31	0	41	8	29	22	20	17	3	85	4.4	1.6	2.2	37.0m	2.8%
8	BAECOM	8	25	23	25	5	25	25	20	25	31	11	20	35	4.3	1.8	2.1	29.9m	2.8%



Increasing the value of the business is the prime objective of the management team.

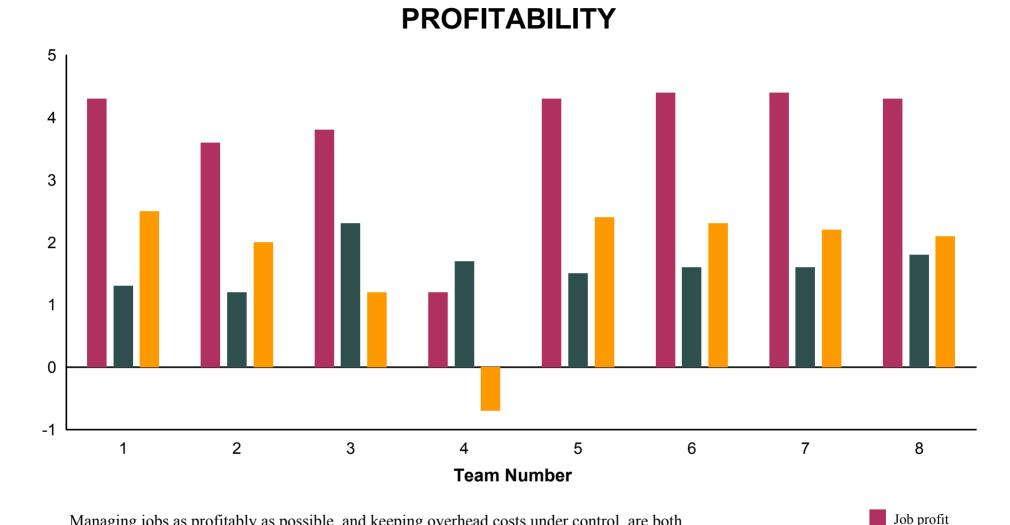
#### FINANCIAL MANAGEMENT: Turnover



Identifying and securing new work ensures that the turnover (monies earned) across all jobs progressed is healthy.

#### FINANCIAL MANAGEMENT: Profitability

% of job cost



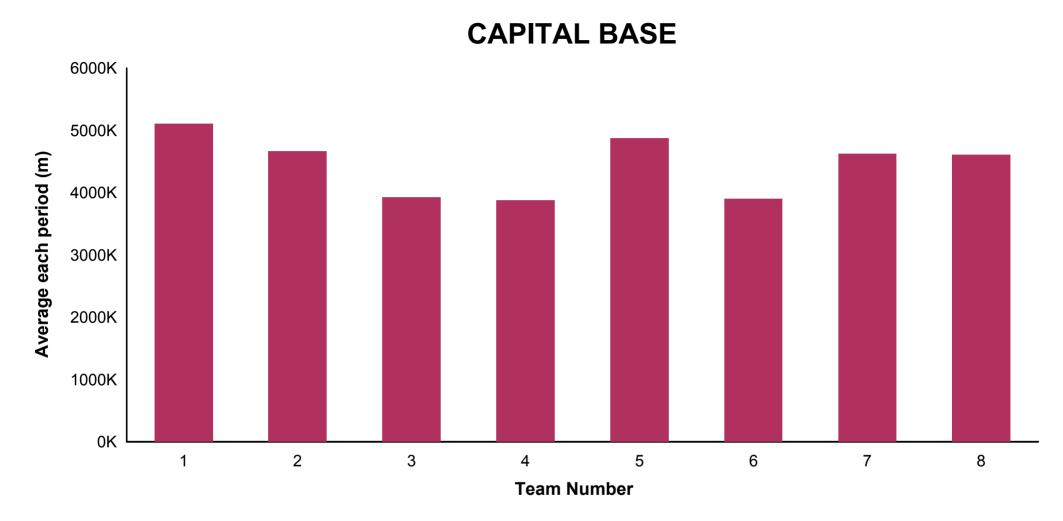
Managing jobs as profitably as possible, and keeping overhead costs under control, are both key drivers in ensuring that the company's operating profit is as healthy as possible. This ultimately feeds into the cash account, and affects company value.

Page 4 of 27

Overhead costs

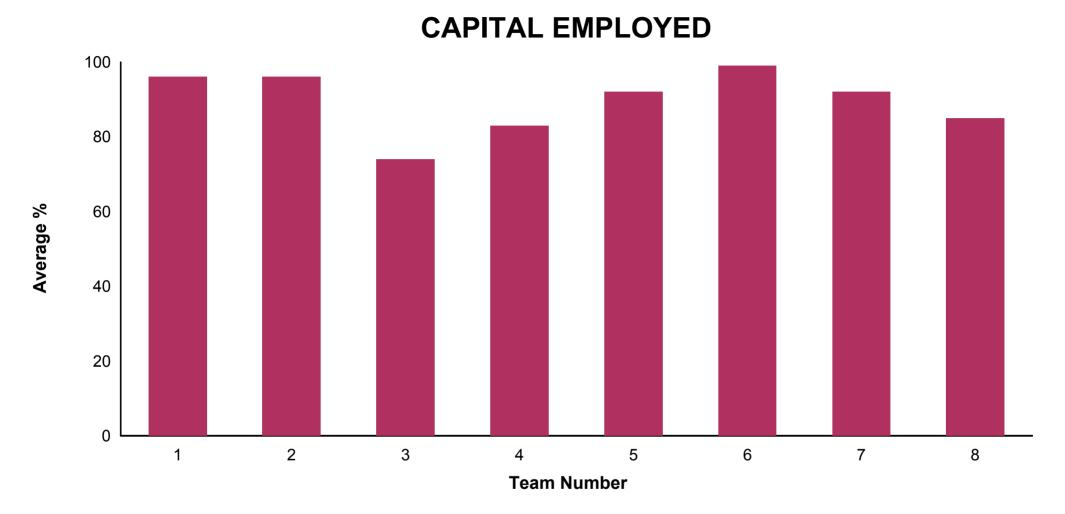
Operating profit

#### FINANCIAL MANAGEMENT: Capital Base

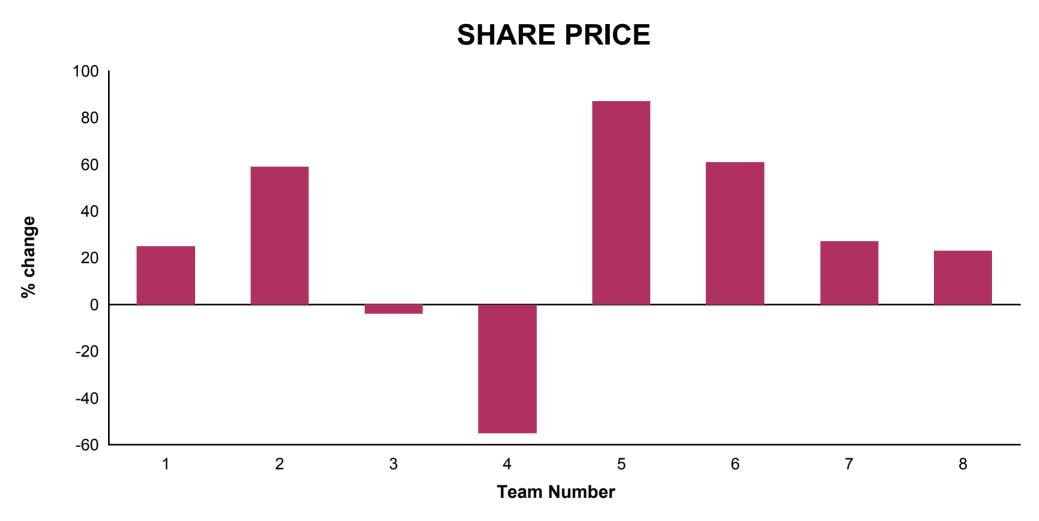


Expanding the company's capital base (infrastructure) enables more work to be underaken, and potentially more growth.

#### FINANCIAL MANAGEMENT: Capital Employed

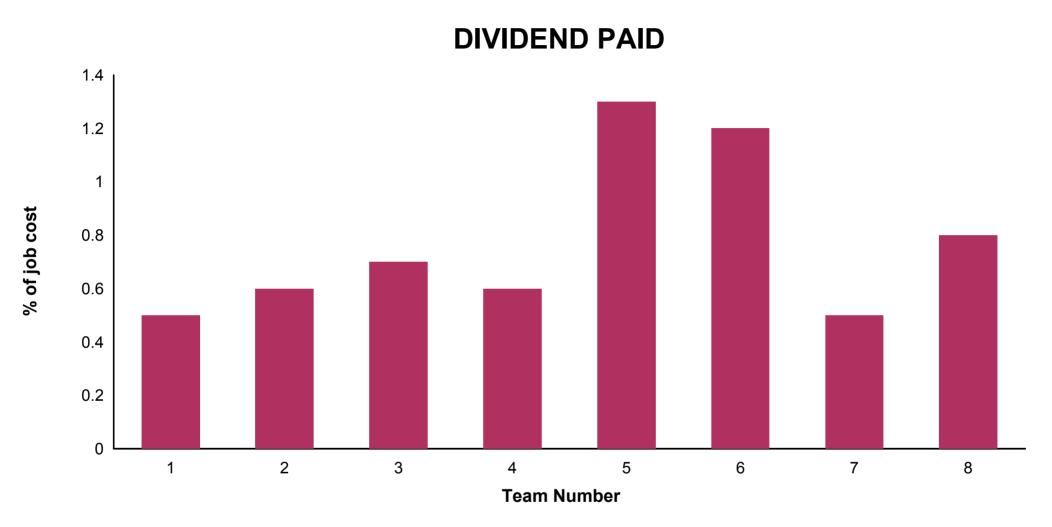


The Capital Employed measures how much of the company's capital base (infrastructure) is being utilised through winning and progressing work.



The company's share price is one of the key performance indicators in measuring the success or failure of the company, with a rising share price signifying increasing industry confidence in the fortunes of the company.

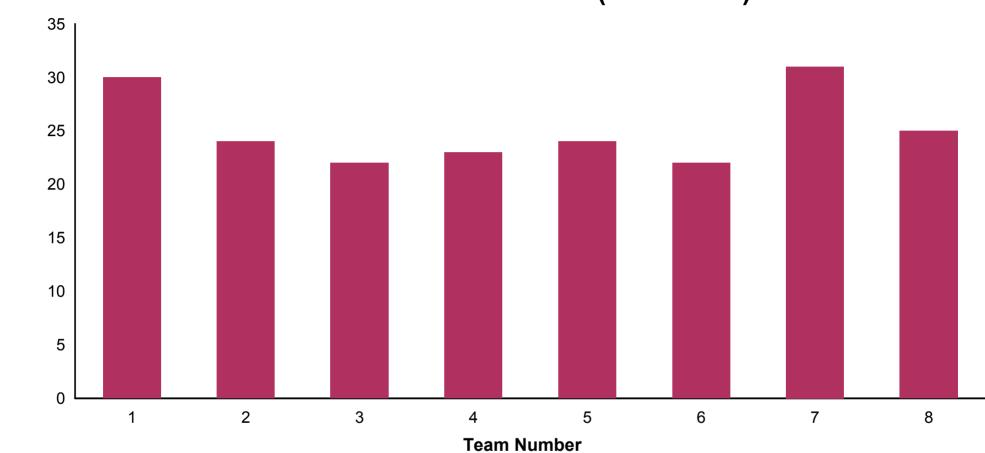
The share price is influenced by the level of dividend paid to the shareholders, the value of the company, the future profitability of the company and the debt burden (gearing ratio) of the company.



The level of dividend paid to shareholders should be in line with what the company can afford, and not exceed the operating profits of the business.

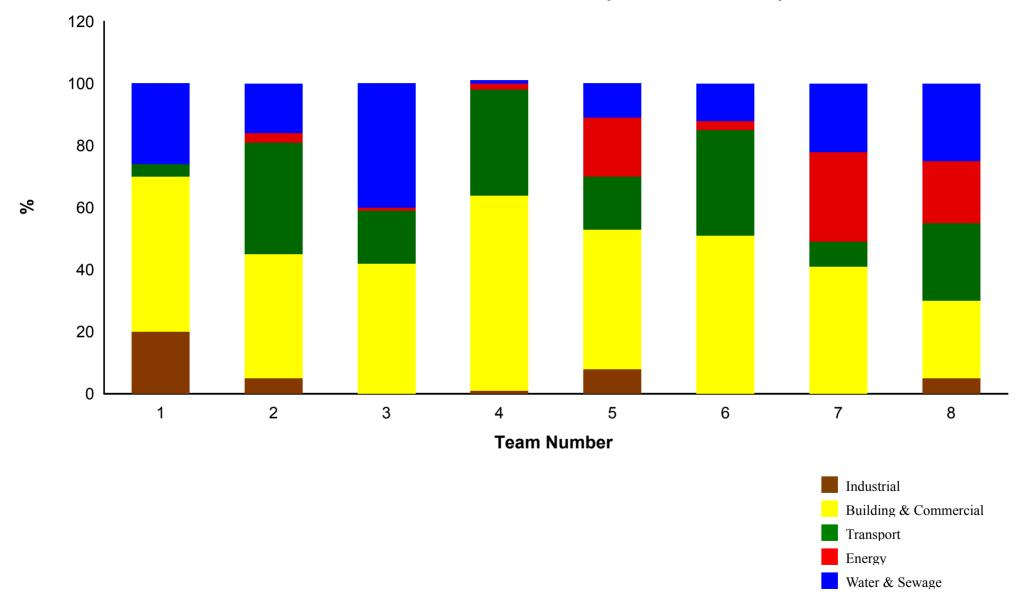
#### OVERHEAD MANAGEMENT: Market Share (Overall)

% of market identified

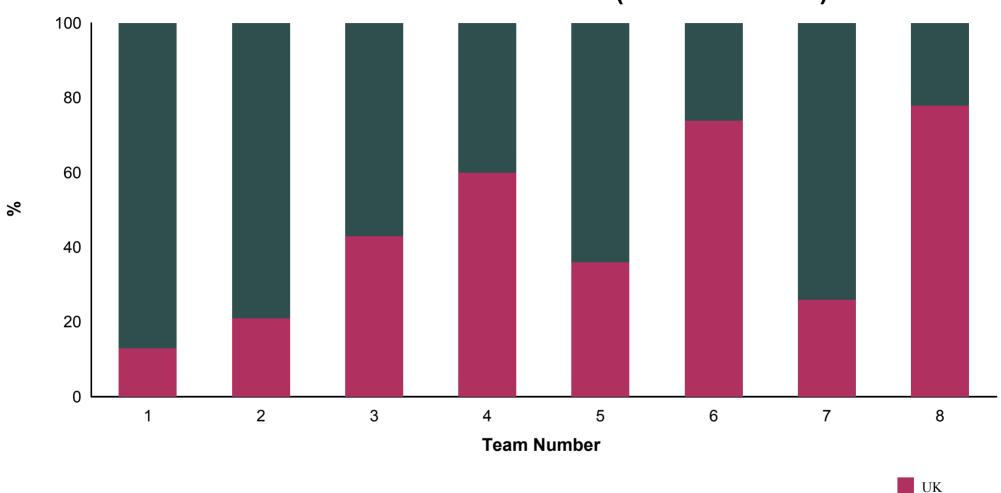


**MARKET SHARE (OVERALL)** 

Developing an effective marketing strategy, and identifying new work in different sectors and locations (UK/Overseas) is critical to enable the business to grow by securing jobs through competitive bidding.



# **MARKET SHARE SPLIT (BY SECTOR)**

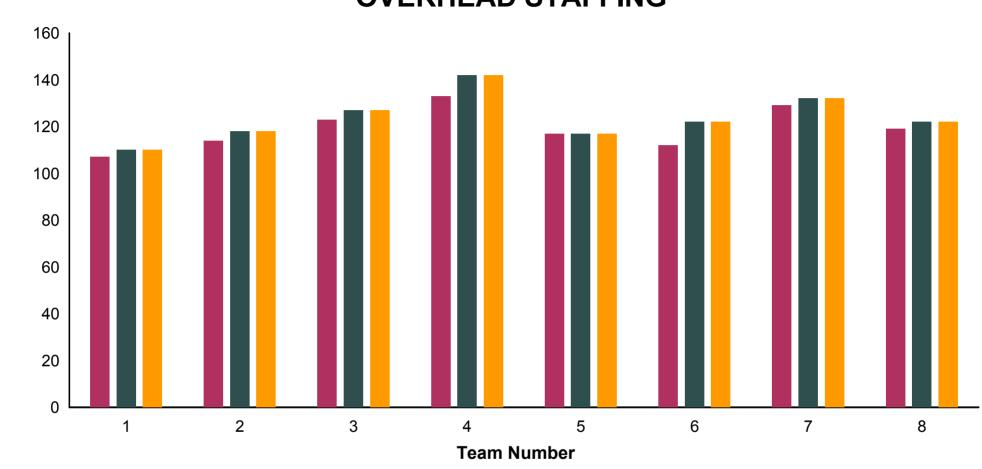


**MARKET SHARE SPLIT (BY LOCATION)** 

Overseas

#### OVERHEAD MANAGEMENT: Overhead Staffing

% of required level



**OVERHEAD STAFFING** 

Efficient overhead management has a significant impact on operating profitability.

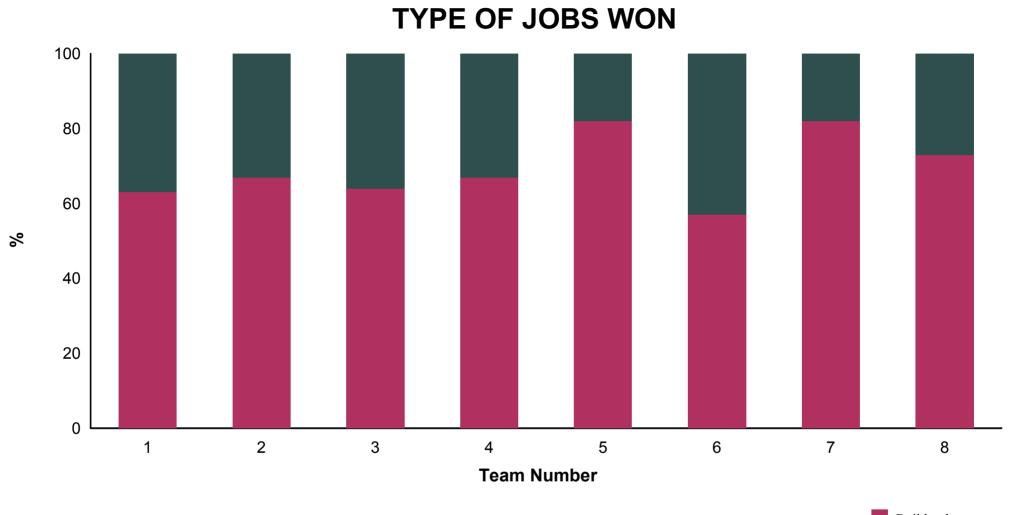
100% is the required level. Anything lower indicates understaffing, with an adverse affect on costs (Head Office and QHSE) or value (Measurement).





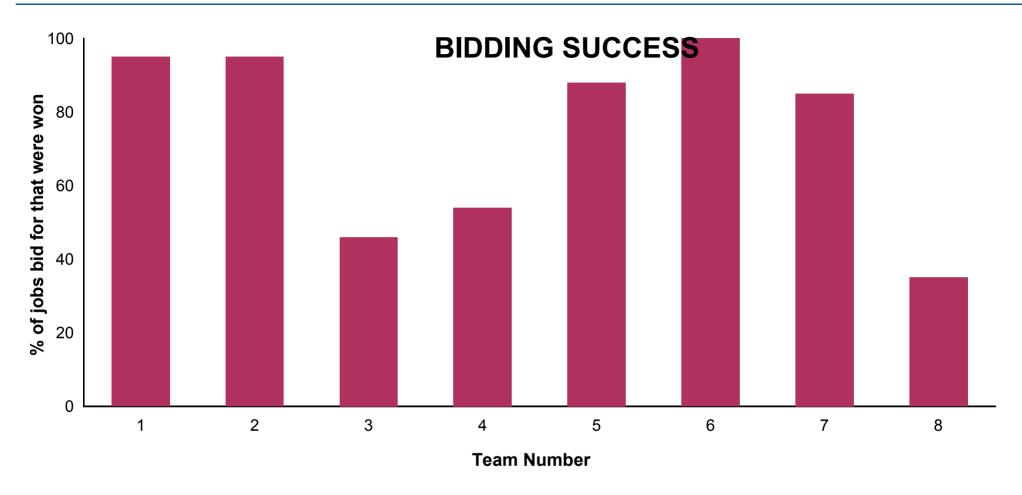
Jobs won Jobs lost

## PROCUREMENT: Type Of Jobs Won



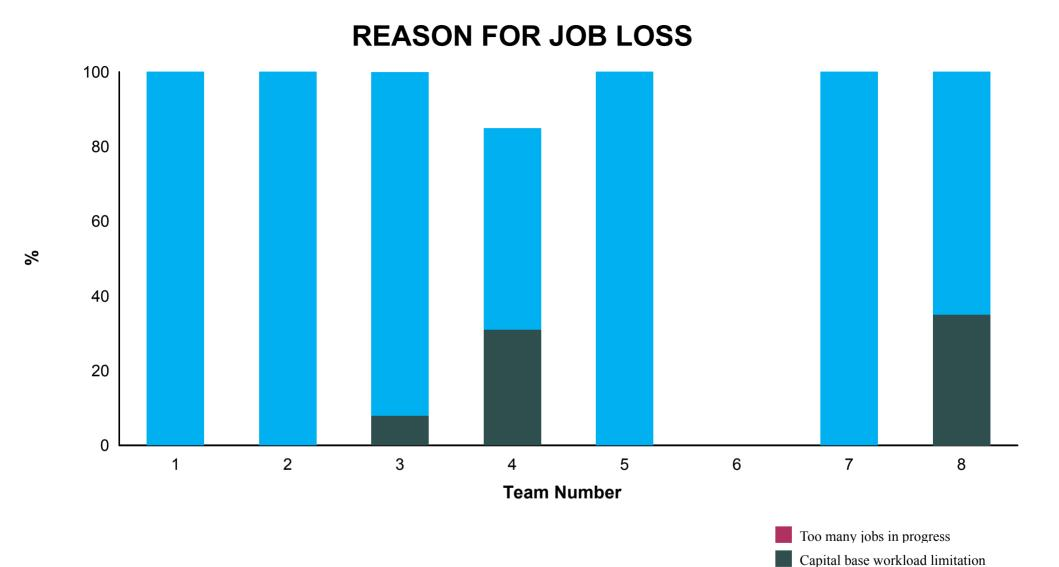
Build only Design & Build

#### PROCUREMENT: Bidding Success



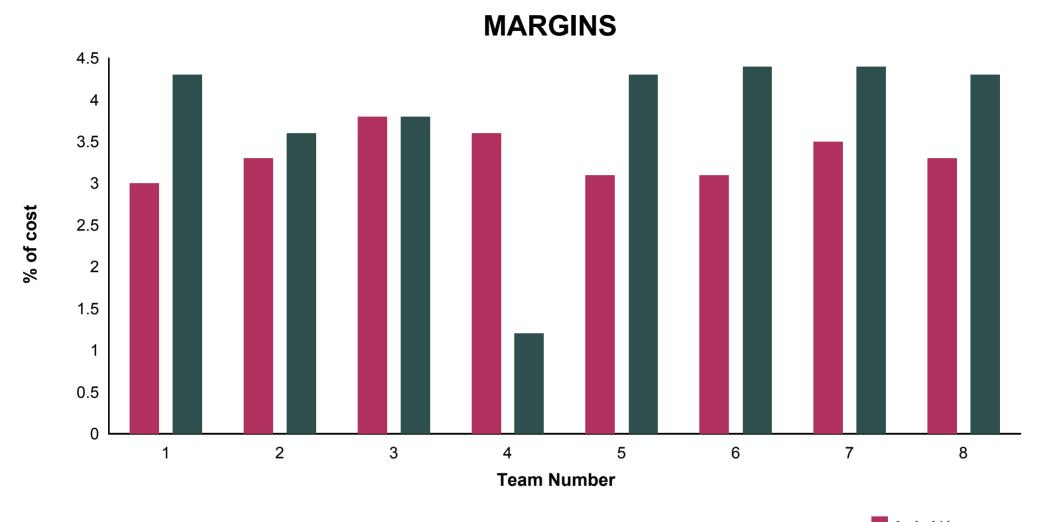
Every job that is bid for incurs a bidding cost putting the tender together, which increases overhead costs.

High bidding success keeps bidding costs to a minimum.



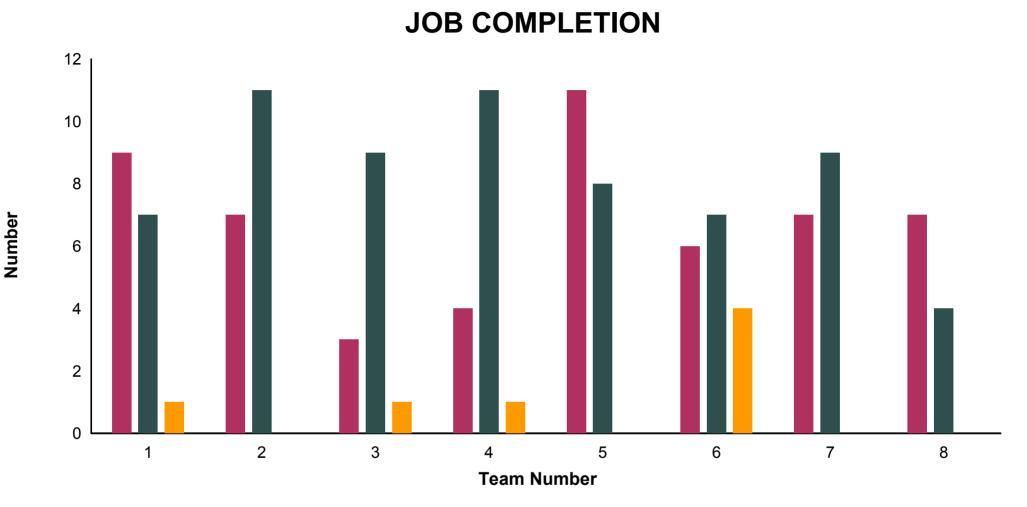
Bid too low Bid too high

## JOB PROGRESSION: Margins



In the bid On jobs progressed

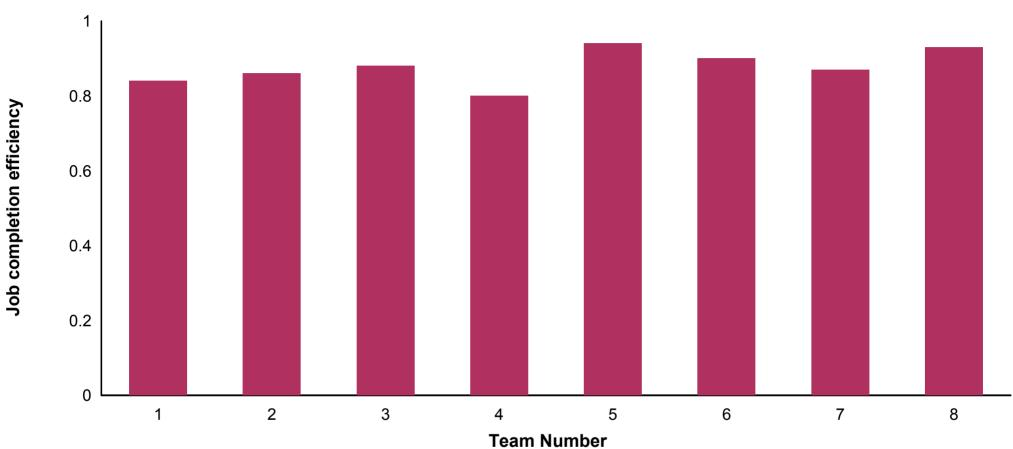
#### JOB PROGRESSION: Job Completion



Early job completion earns a bonus from the client, frees off resources, and improves client relationship. Conversely, late completion incurs a penalty charge, and can significantly damage client relationship.



Page 18 of 27



LABOUR MANAGEMENT

Completing jobs as efficiently as possible in terms of labour resourcing is key to maximising job profits.

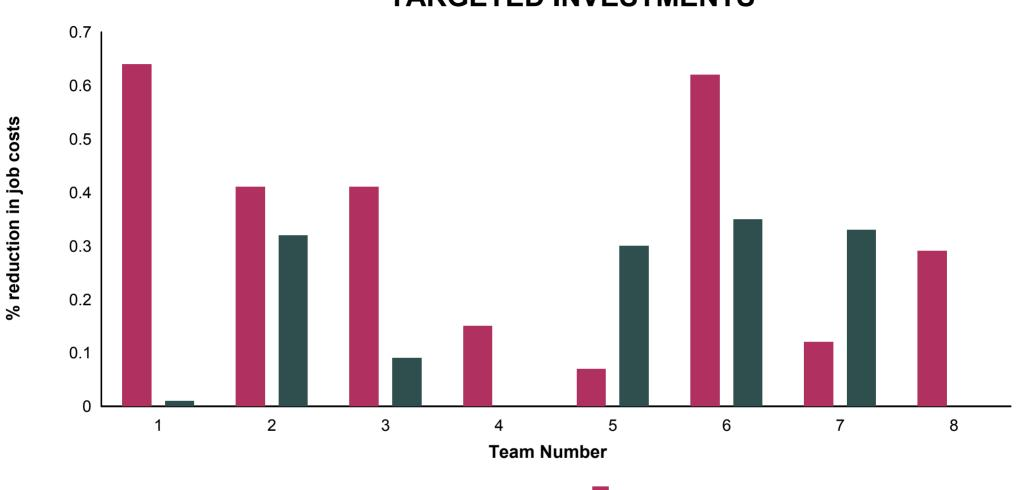
The efficiency rating is from 0 to 1, where 1 is the optimum level.

#### JOB PROGRESSION: Risk Management



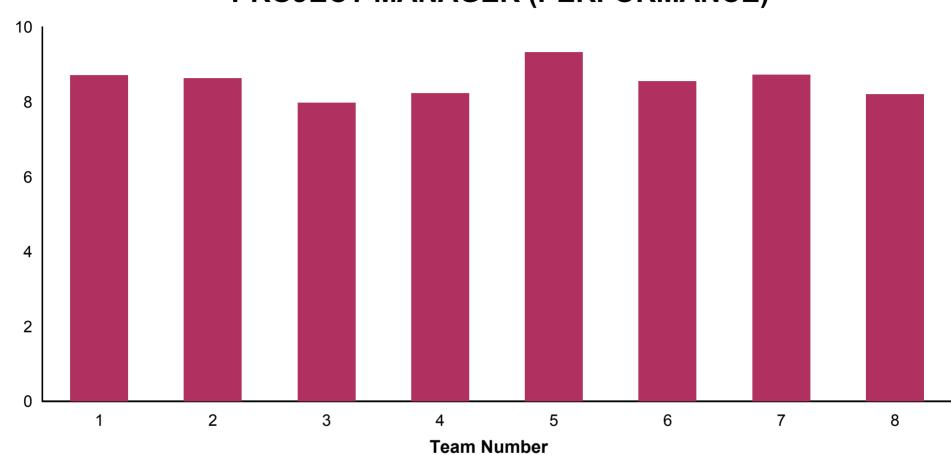
An effective risk management policy is crucial to keeping projects as profitable as possible.

After mitigating actions



**TARGETED INVESTMENTS** 

Targeted investments can reduce job costs, such as build and risk costs, significantly. Reduction in job costs due to build cost cost reductions Reduction in job costs due to risk cost reductions

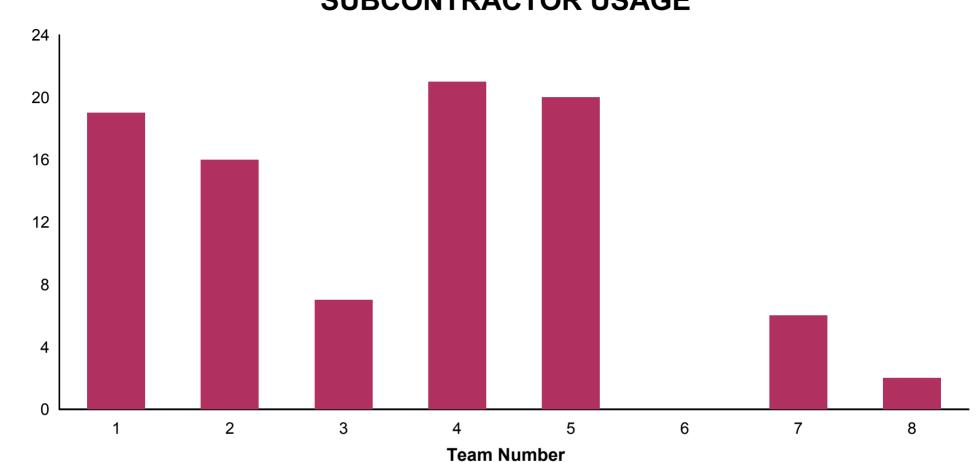


# **PROJECT MANAGER (PERFORMANCE)**

A project manager with well-matched experience for a particular type of job will handle available resources more efficiently, whilst a project manager with inappropriate experience will impair contract efficiency.

Project managers are weighted from 1 (Poor) to 10 (The best possble).

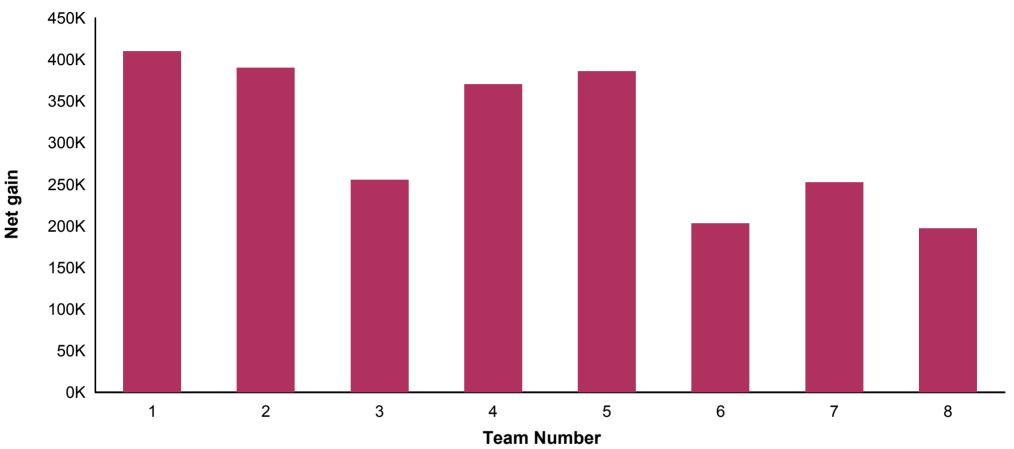
% of total labour



SUBCONTRACTOR USAGE

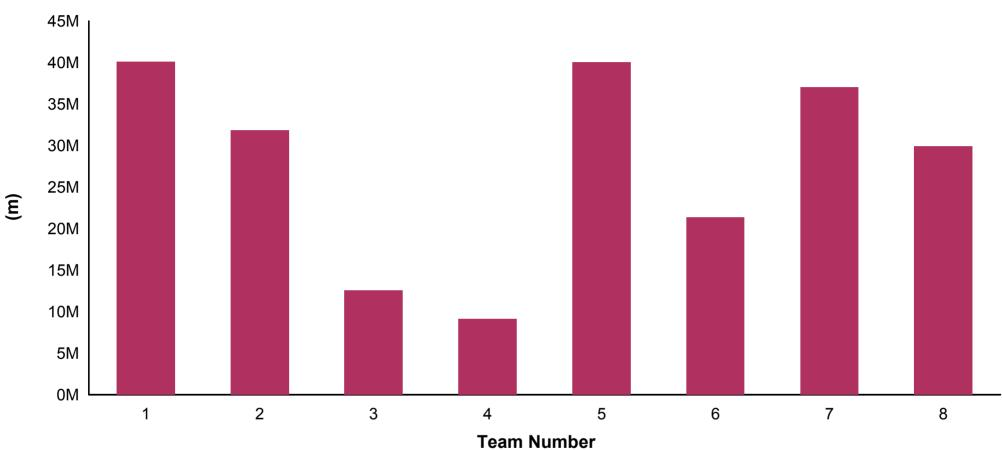
Subcontractor costs vary from country to country.

Excessive use of subcontractors can have an adverse affect on the morale of the company's own labour.



# **PROJECT MANAGER (BONUS AFFECT)**

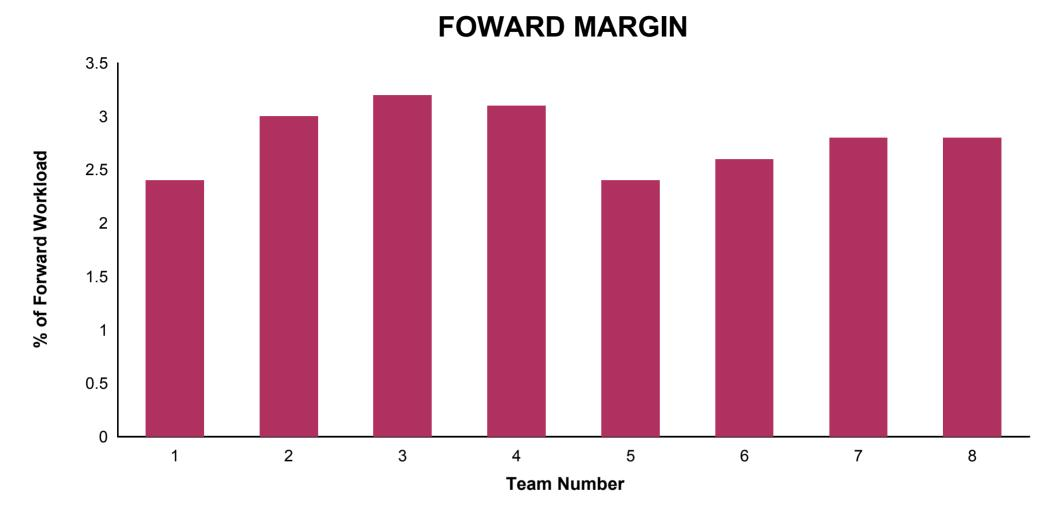
Paying a bonus to project managers not only prevents them from resigning, but can improve their productivity, with a potential net monetary gain (job profit).



FOWARD WORKLOAD

As well as past performance, the future outlook in terms of forward workload is key to the future prosperity of the business.

### FUTURE OUTLOOK: Forward Margin



Forward workload needs to be profitable, and the forward margin measures this.

#### MISCELLANEOUS: CLIENT RELATIONSHIPS



Excellent or better