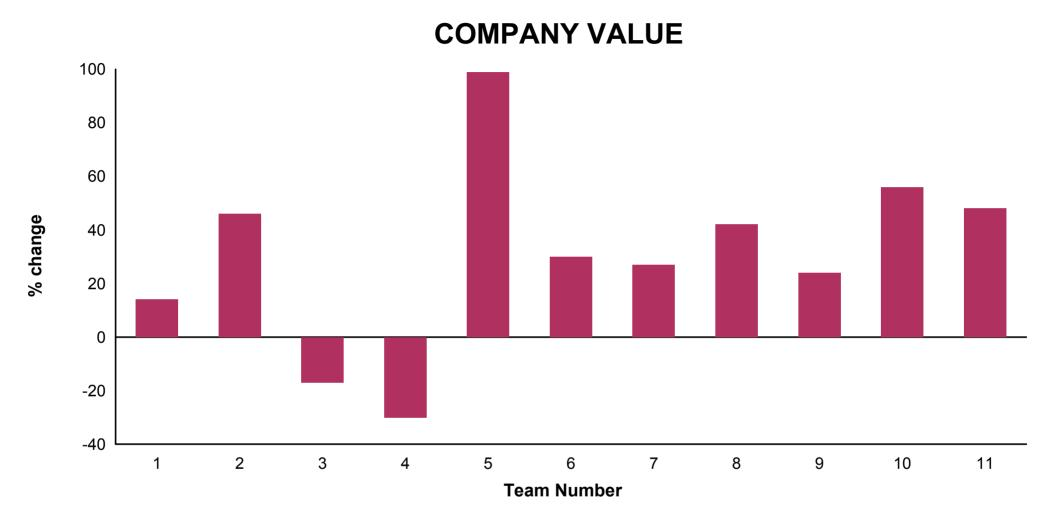


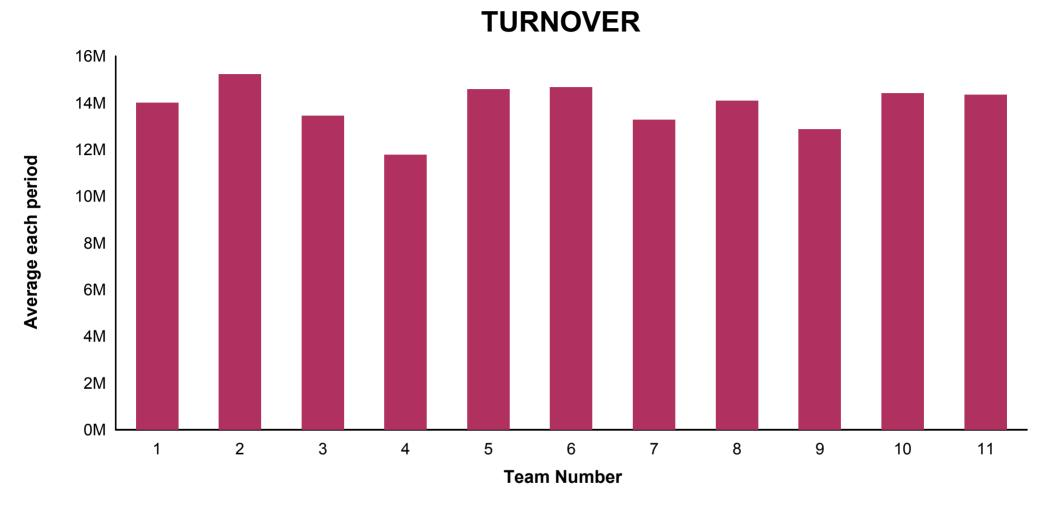
### COMPARATIVE ASSESSMENT OF TEAMS REPORT

		FINAN	ICE		OVERHEADS				PROCUREMENT				JOB PROGRESSION		THE FUTURE			
	No. of periods in	% chg in Comp	% chg in Share	% Market	% Market Share (By Sector)			No. Jobs Bid	No. No. Jobs Jobs		% Bid Sucess	Profitability (% of Job Costs) Job O/Head Oper			F/wd	F/wd		
No. Name	charge	Value	Price	Share	IND	B&C	TRA	ENE	W&S	For	Won	Lost	Rate	Profit	Costs	Profit	W/load	Margin
1 Valiance Enterprise	16	14	68	31	4	41	37	14	4	70	26	44	37	4.3	2.1	1.8	25.1m	2.6%
2 Simulation Solutions	16	46	167	27	4	43	7	43	3	56	23	33	41	4.8	1.7	2.6	51.4m	3.0%
3 Big Fish & Co.	16	-17	-1	29	1	42	33	10	14	54	24	30	44	3.1	2.0	0.8	24.7m	2.8%
4 CMMB	16	-30	-63	19	5	50	23	18	4	67	23	44	34	3.0	2.6	0.1	16.7m	0.7%
5 Golders	16	99	52	30	0	44	24	27	4	55	23	32	42	5.4	1.8	3.1	42.8m	2.3%
6 Precision	16	30	40	33	0	44	33	21	2	59	23	36	39	4.4	2.0	2.1	29.4m	2.5%
7 Kaizen	16	27	219	30	0	42	31	15	13	92	28	64	30	6.2	2.1	3.4	34.5m	2.9%
8 Determined Deise	16	42	25	29	33	67	0	0	0	49	18	31	37	4.5	1.8	2.3	39.3m	2.3%
9 NAMA ISH	16	24	-43	18	2	22	76	0	0	44	21	23	48	3.6	1.8	1.5	40.0m	2.1%
10 Munster Mash	16	56	33	22	1	21	4	74	0	36	15	21	42	4.7	1.7	2.6	24.7m	2.4%
11 TWIOO	16	48	11	14	0	30	7	0	63	41	21	20	51	4.2	1.6	2.2	33.0m	2.0%



Increasing the value of the business is the prime objective of the management team.

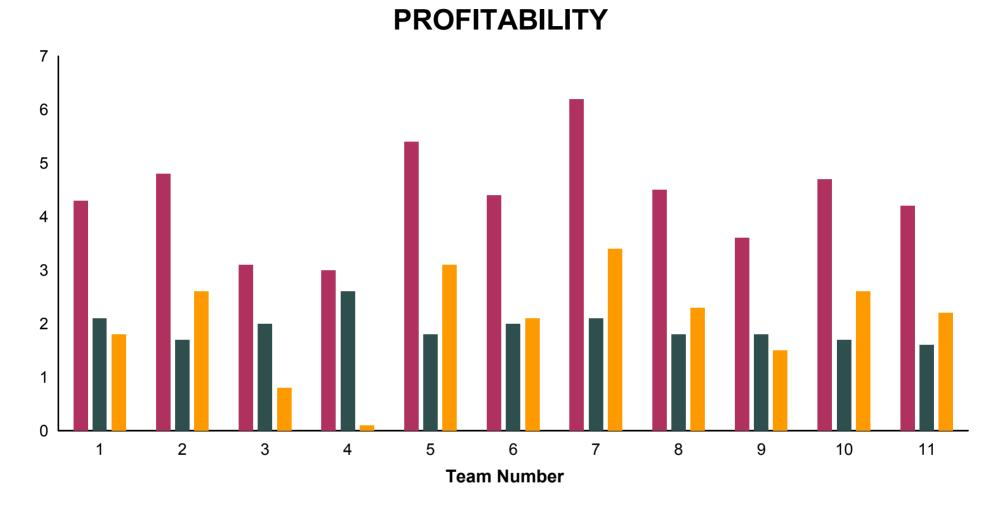
#### FINANCIAL MANAGEMENT: Turnover



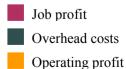
Identifying and securing new work ensures that the turnover (monies earned) across all jobs progressed is healthy.

#### FINANCIAL MANAGEMENT: Profitability

% of job cost

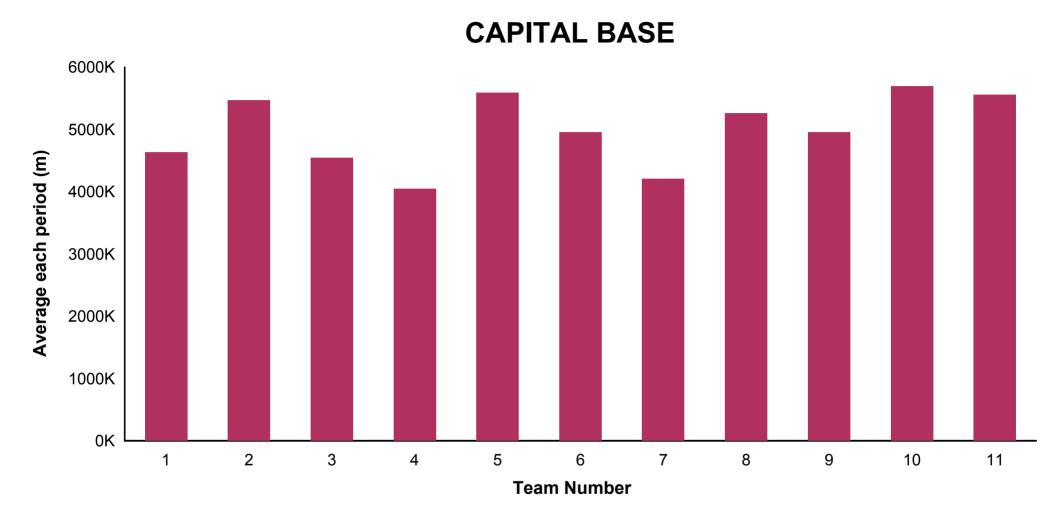


Managing jobs as profitably as possible, and keeping overhead costs under control, are both key drivers in ensuring that the company's operating profit is as healthy as possible. This ultimately feeds into the cash account, and affects company value.



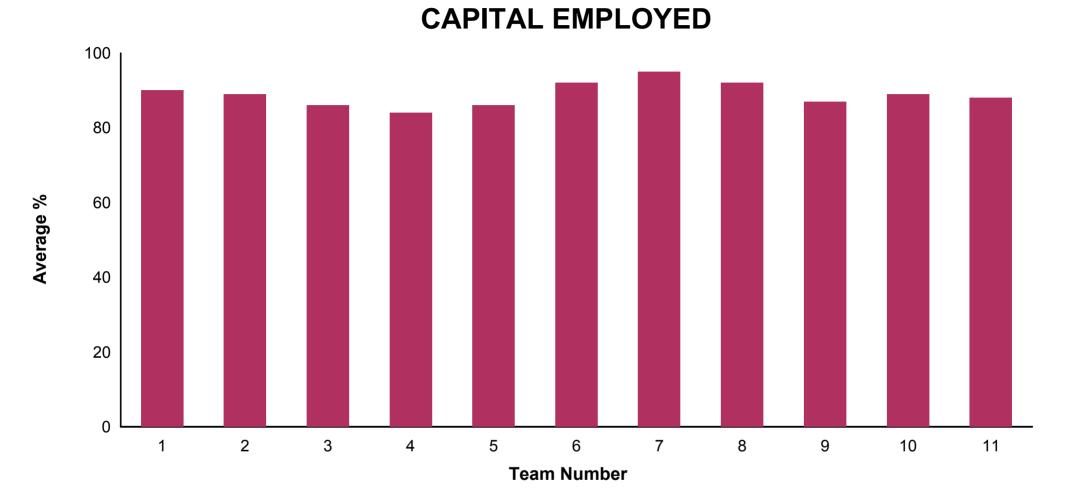
Page 4 of 27

### FINANCIAL MANAGEMENT: Capital Base

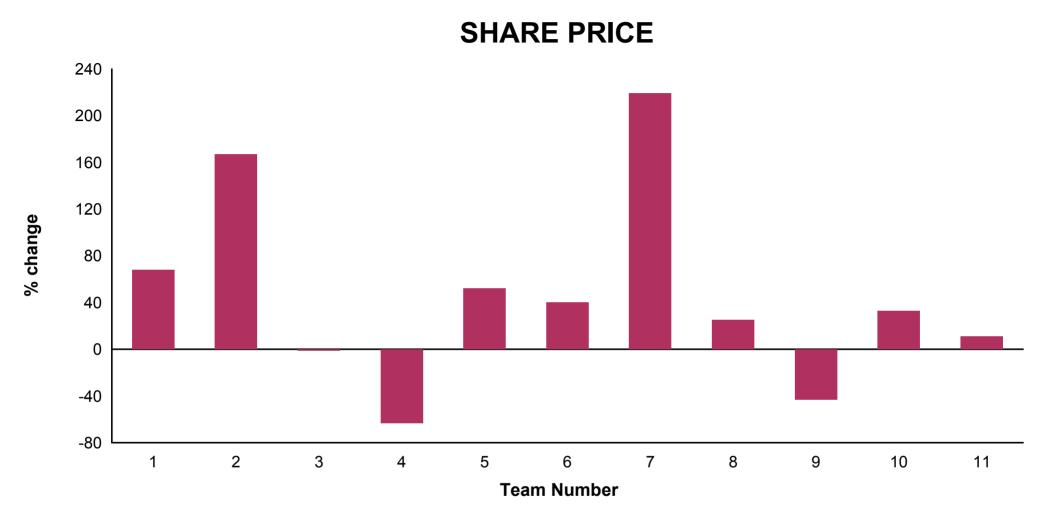


Expanding the company's capital base (infrastructure) enables more work to be underaken, and potentially more growth.

### FINANCIAL MANAGEMENT: Capital Employed

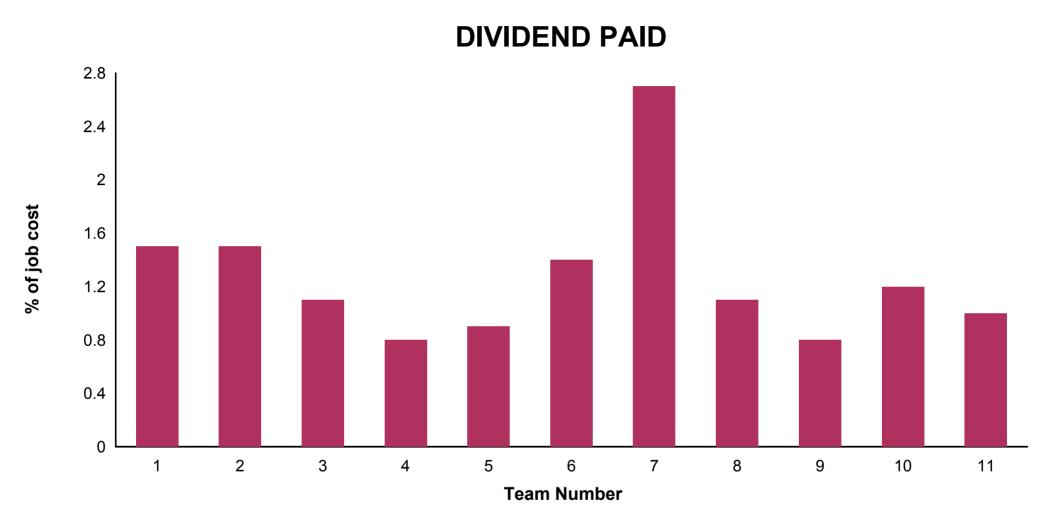


The Capital Employed measures how much of the company's capital base (infrastructure) is being utilised through winning and progressing work.



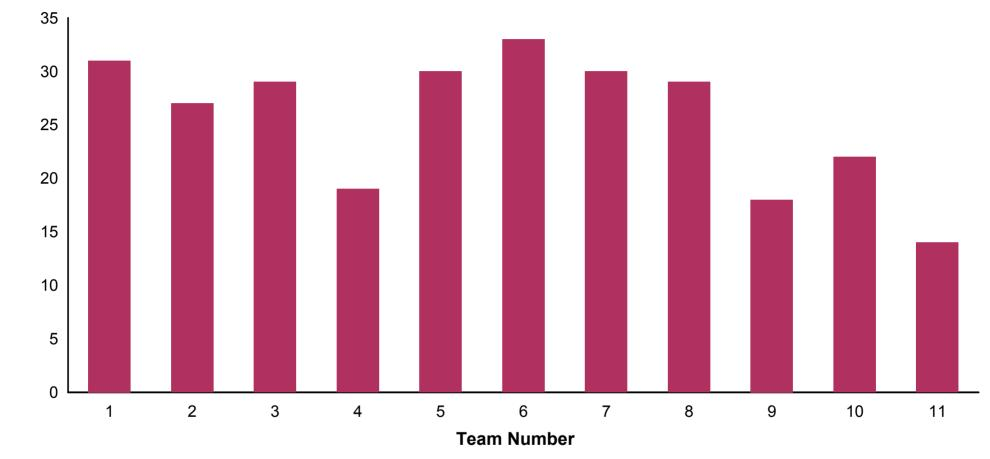
The company's share price is one of the key performance indicators in measuring the success or failure of the company, with a rising share price signifying increasing industry confidence in the fortunes of the company.

The share price is influenced by the level of dividend paid to the shareholders, the value of the company, the future profitability of the company and the debt burden (gearing ratio) of the company.



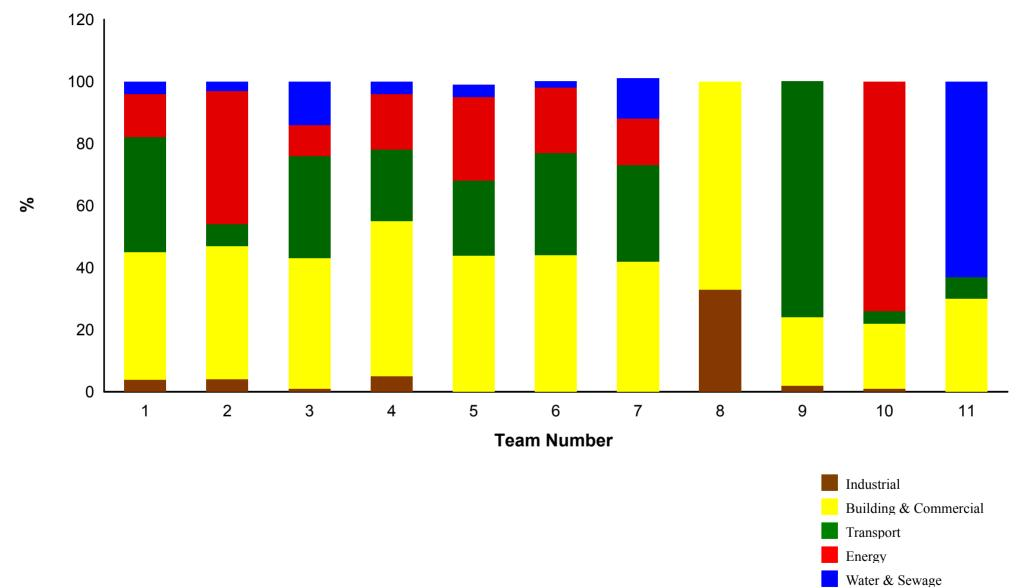
The level of dividend paid to shareholders should be in line with what the company can afford, and not exceed the operating profits of the business.

# **MARKET SHARE (OVERALL)**

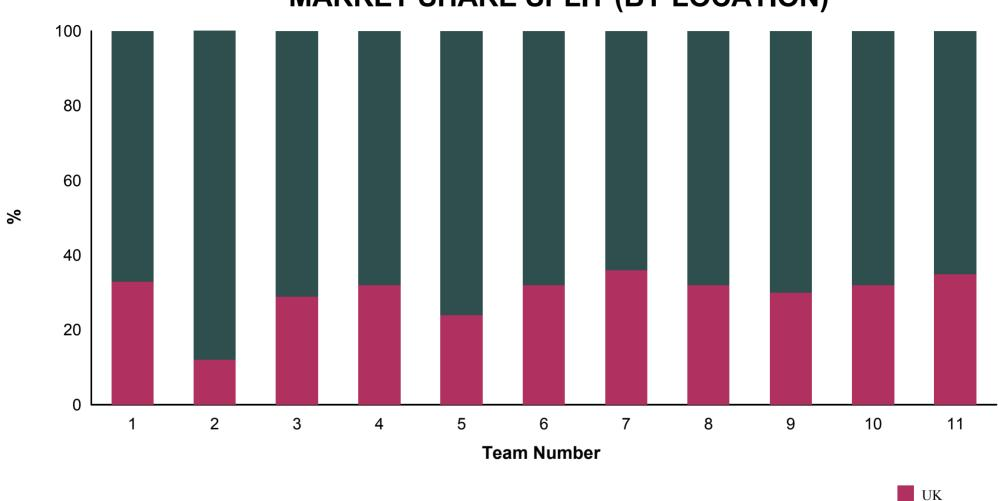


Developing an effective marketing strategy, and identifying new work in different sectors and locations (UK/Overseas) is critical to enable the business to grow by securing jobs through competitive bidding.

% of market identified



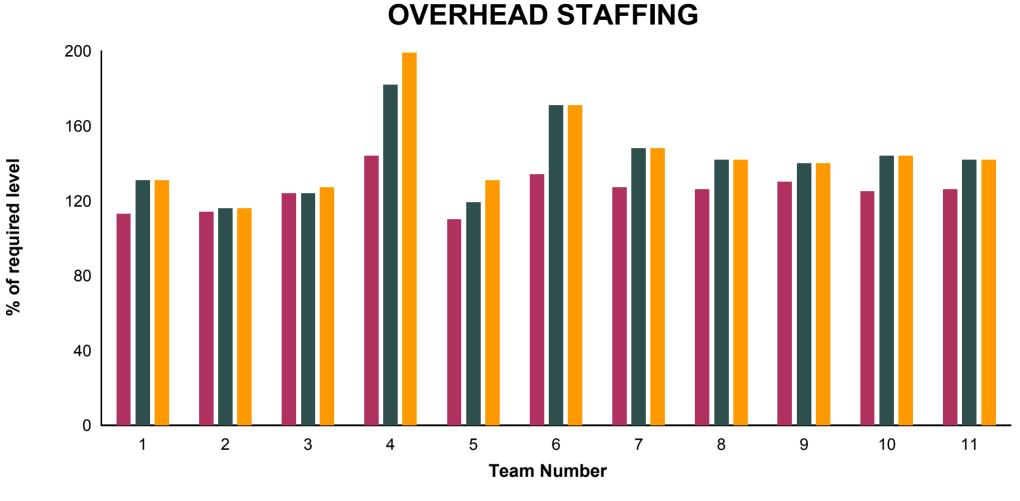
# **MARKET SHARE SPLIT (BY SECTOR)**



MARKET SHARE SPLIT (BY LOCATION)

Overseas

#### OVERHEAD MANAGEMENT: Overhead Staffing

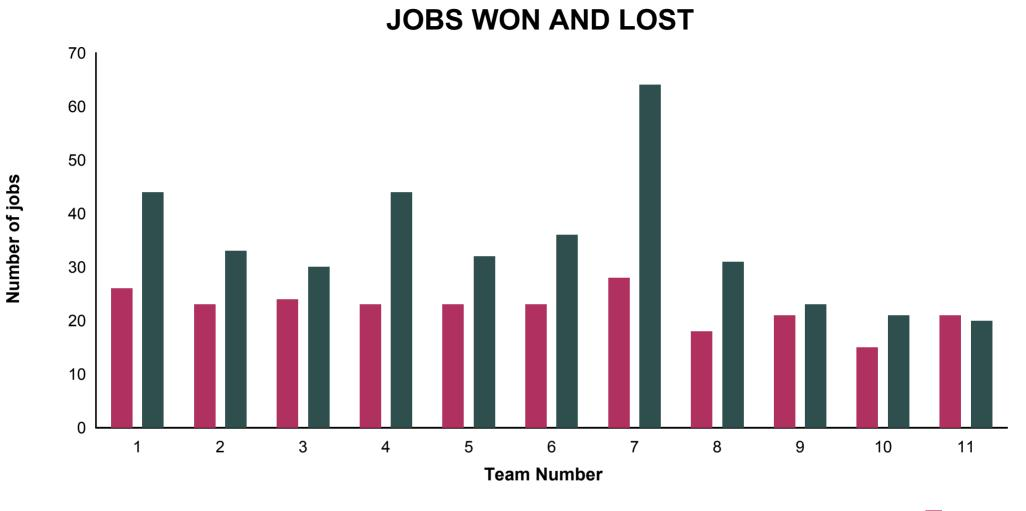


Efficient overhead management has a significant impact on operating profitability.

100% is the required level. Anything lower indicates understaffing, with an adverse affect on costs (Head Office and QHSE) or value (Measurement).

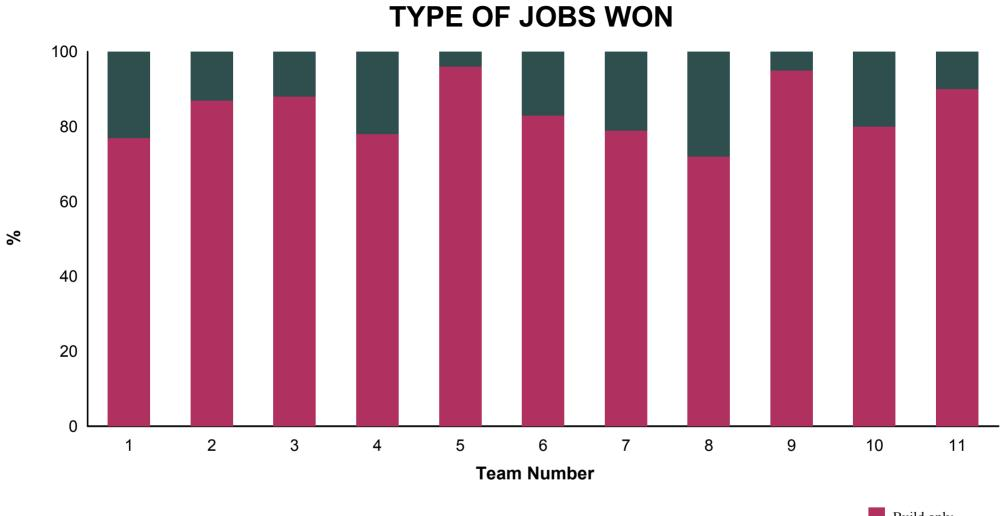


Page 12 of 27

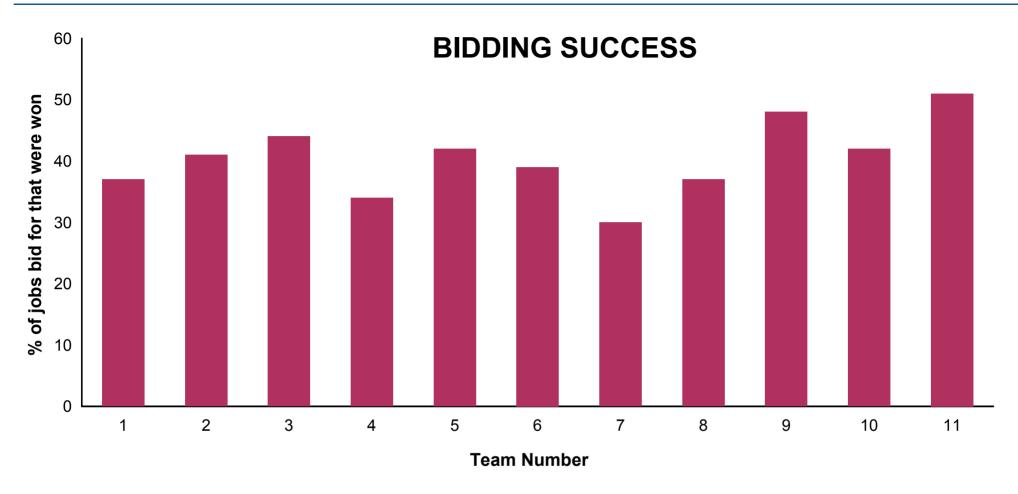


Jobs won Jobs lost

### PROCUREMENT: Type Of Jobs Won

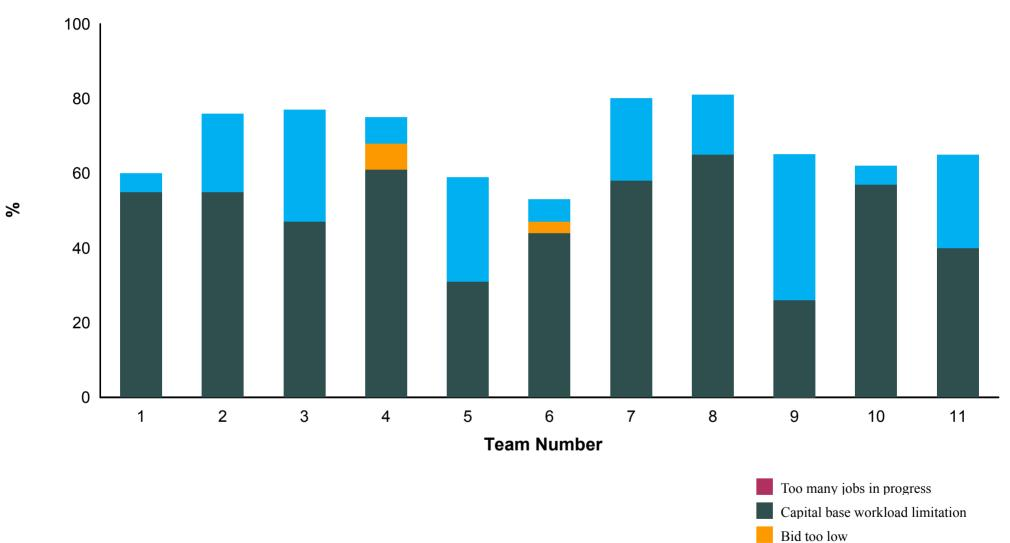


Build only Design & Build



Every job that is bid for incurs a bidding cost putting the tender together, which increases overhead costs.

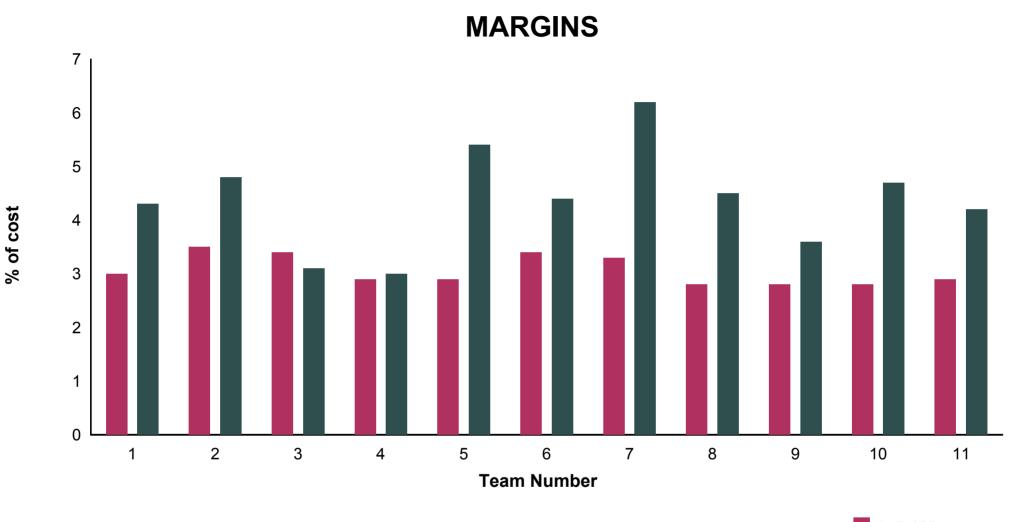
High bidding success keeps bidding costs to a minimum.



# **REASON FOR JOB LOSS**

Page 16 of 27

Bid too high



In the bid On jobs progressed

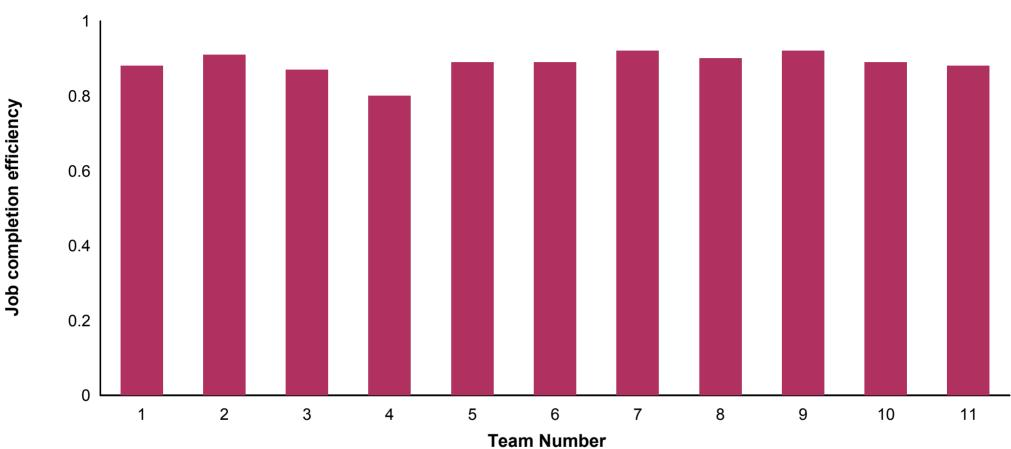


Early job completion earns a bonus from the client, frees off resources, and improves client relationship. Conversely, late completion incurs a penalty charge, and can significantly damage client relationship.



Page 18 of 27

#### JOB PROGRESSION: Labour Management



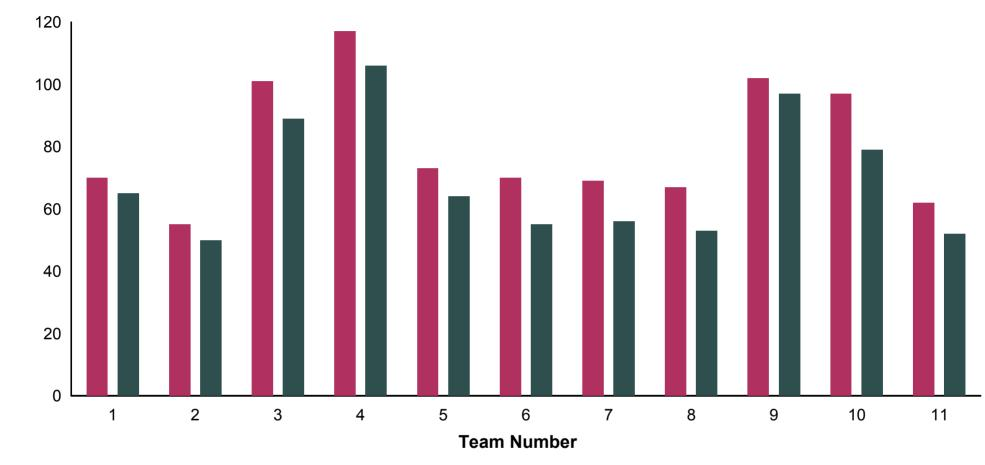
LABOUR MANAGEMENT

Completing jobs as efficiently as possible in terms of labour resourcing is key to maximising job profits.

The efficiency rating is from 0 to 1, where 1 is the optimum level.

#### JOB PROGRESSION: Risk Management

Risk cost incurred as % of contingency

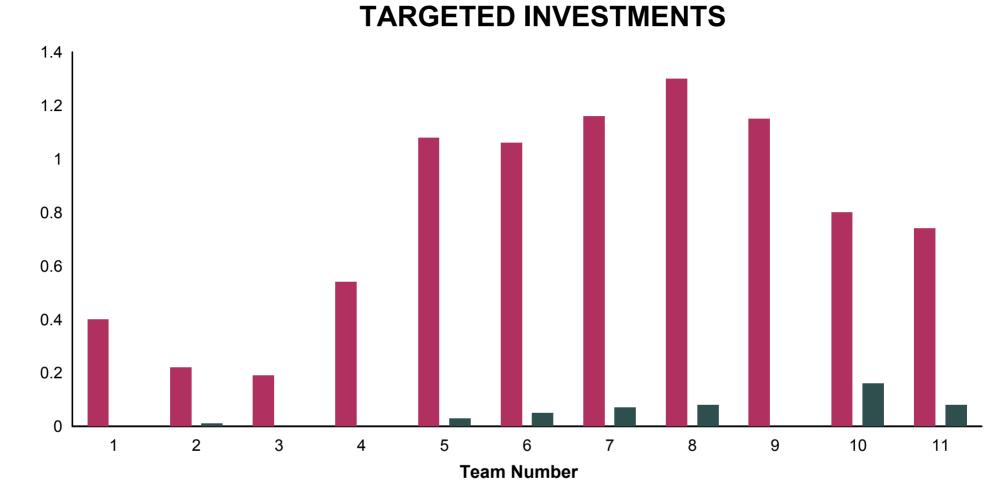


An effective risk management policy is crucial to keeping projects as profitable as possible.

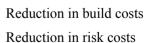
Before mitigating actions

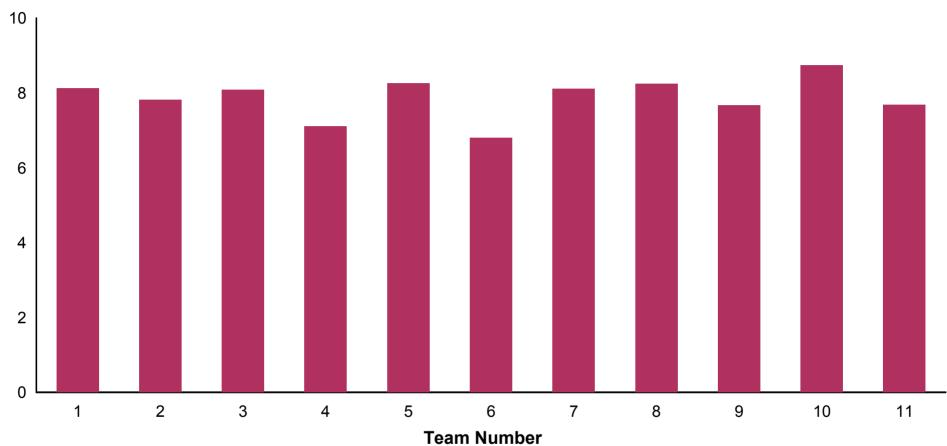
After mitigating actions

% reduction in job costs



Targeted investments can reduce job costs, such as build and risk costs, significantly.



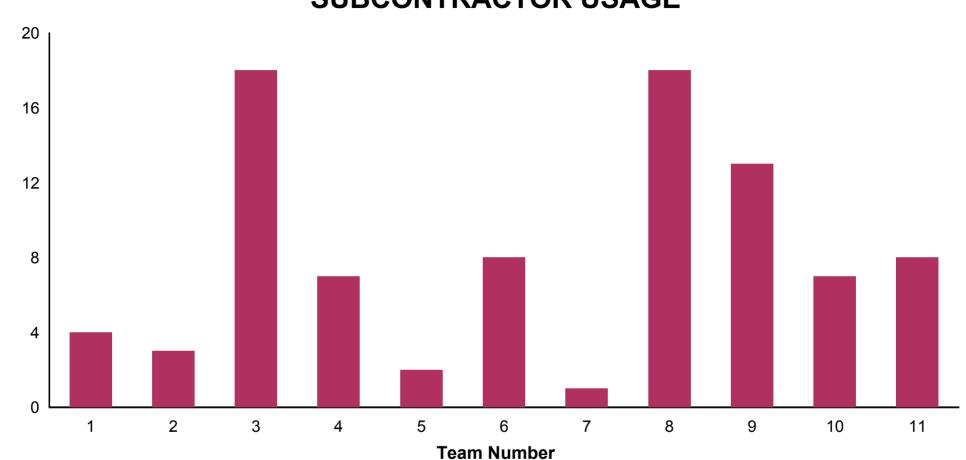


# **PROJECT MANAGER (PERFORMANCE)**

A project manager with well-matched experience for a particular type of job will handle available resources more efficiently, whilst a project manager with inappropriate experience will impair contract efficiency.

Project managers are weighted from 1 (Poor) to 10 (The best possble).

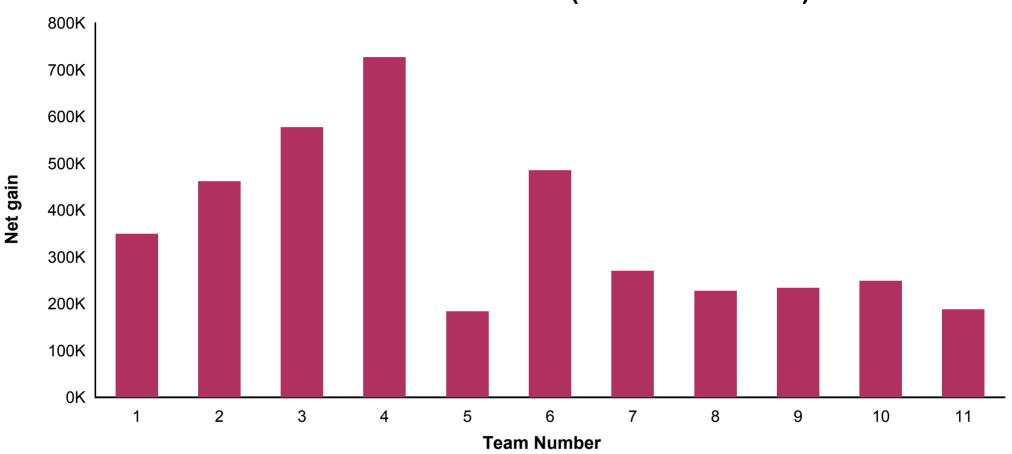
% of total labour



SUBCONTRACTOR USAGE

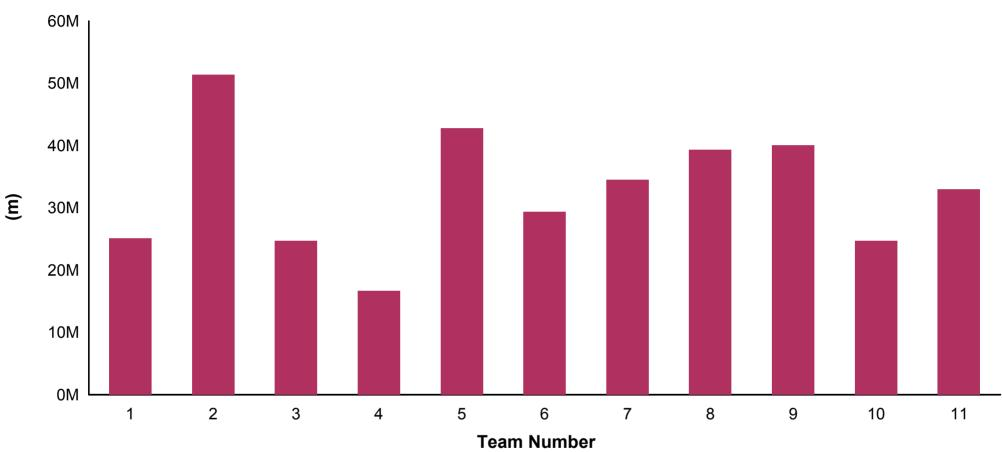
Subcontractor costs vary from country to country.

Excessive use of subcontractors can have an adverse affect on the morale of the company's own labour.



# **PROJECT MANAGER (BONUS AFFECT)**

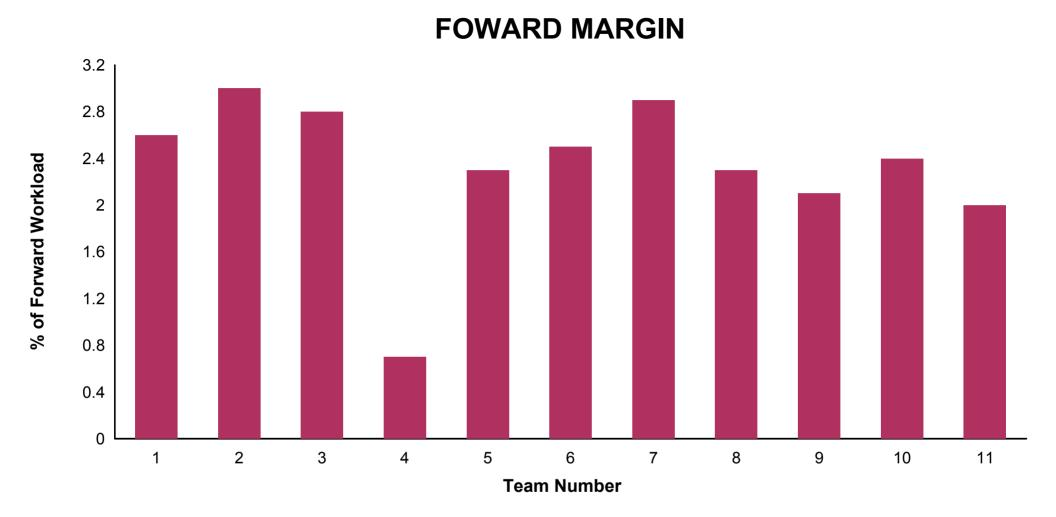
Paying a bonus to project managers not only prevents them from resigning, but can improve their productivity, with a potential net monetary gain (job profit).



FOWARD WORKLOAD

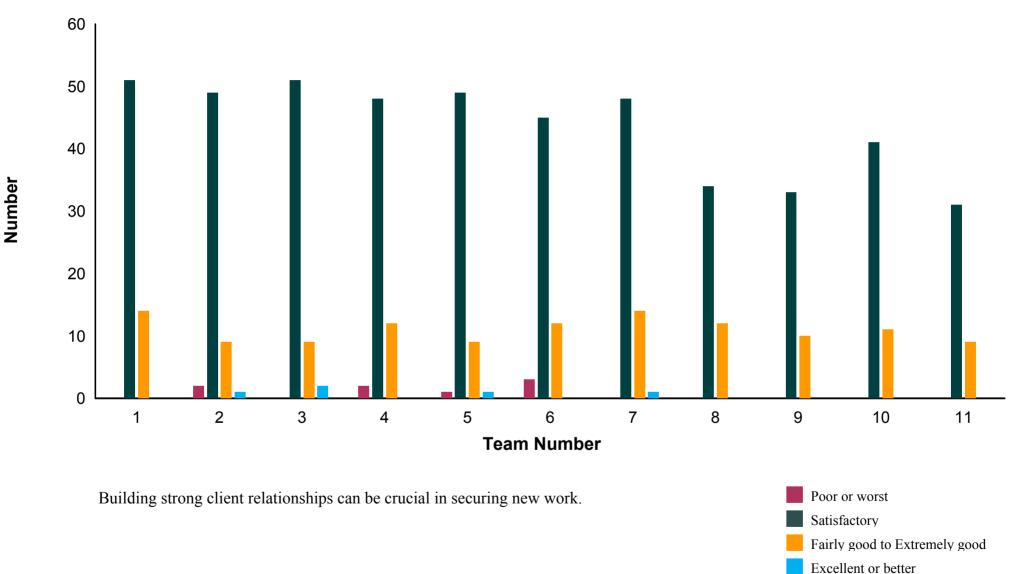
As well as past performance, the future outlook in terms of forward workload is key to the future prosperity of the business.

### FUTURE OUTLOOK: Forward Margin



Forward workload needs to be profitable, and the forward margin measures this.

#### MISCELLANEOUS: CLIENT RELATIONSHIPS



### **CLIENT RELATIONSHIPS**